

East Kent Day Change

Collection Methodology

EAST KENT ROUND CHANGES SUPPORTING A MORE EFFICIENT SERVICE

To help support a more efficient and reliable waste collection service, we are altering collection routes to make operations more streamlined.



More balanced rounds for an even workload



Greater monitoring potential for managers



Streamlined order for easy issue rectification (misses / vehicle breakdowns)



New Euro 6 vehicles for more environmentally friendly single stream communal collections, electric bin lifts



Electric vehicles
for management team and electric cage
vehicles



Same alternate-weekly service for an easy transition for kerbside residents

COLLECTION METHODOLOGY HEADLINE CHANGES

DOVER

- **35% kerbside** with **no change** (65% with change)
- 35% kerbside properties with day change only
- 14% kerbside properties with week change only
- 16% kerbside properties with day and week change
- 7,882 waiting more than three additional days between refuse collections

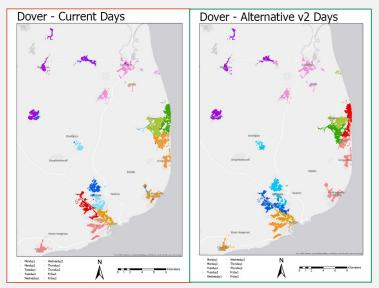
FOLKESTONE

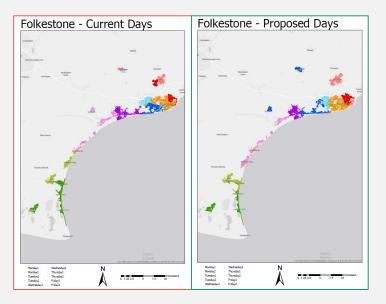
- **52%** with **no change** (48% with change)
- 17% kerbside properties with day change only
- 9% kerbside properties with week change only
- 22% kerbside properties with day and week change
- 5,684 waiting more than three additional days between refuse collections

We have a wealth of experience in Veolia, having supported many successful day changes in other boroughs. For example, in 2019 we delivered a day change for 74% of Bromley Council's residents, with minimal issues - a case study document has been shared to highlight this.



COLLECTION METHODOLOGY CURRENT VS NEW





ADVANTAGES

- Close to previous day's work: ease of return for missed collections, incl Mon & Fri (Dover)
- More balanced than other options, with heavier Thurs closest to depot
- Maintaining collection days as much as possible
- Low number additional collections necessary when moving between schedules

East Kent Day Change 2021

COLLECTION METHODOLOGY AVERAGE NO. OF HOUSEHOLDS PER ROUND (kerbside)

DOVER

	Average housel	holds per round
	Current (5 rounds)	New (3 rounds)
Monday	856	1256
Tuesday	695	1251
Wednesday	568	1307
Thursday	808	1470
Friday	728	1314
Average	731	1320

FOLKESTONE

	Average house	holds per round
	Current (5 rounds)	New (3 rounds)
Monday	751	1010
Tuesday	741	1143
Wednesday	714	1326
Thursday	885	1319
Friday	560	1287
Average	730	1217

Moving from the current to the proposed service (refuse) KERBSIDE PROPERTIES: DOVER

When moving to the new service, some residents will experience a prolonged wait between old and new schedules.

At Veolia's expense, we will provide <u>additional refuse collections</u> to households with <u>3 days more than their usual wait between collections</u> to assist residents in the transition period. Much like Christmas catch ups, there will be additional vehicles mobilised to transfer loads, minimising visits to the transfer station. We will also provide <u>additional recycling collections</u> to households who would otherwise be waiting <u>more than 3 weeks</u> between their old and new collection day.

Days Wait:	-11	-10	-9	-8	-7	-6	-5	-4	-3	-2	-1	0
	0	903	263	934	3234	928	14	457	125	1886	5974	13205
Days Wait:	1	2	3	4	5	6	7	8	9	10	11	>=4
	2077	235	0	3123	6	49	2885	926	98	25	770	7882
1.0)										1.000	=	

Number of households receiving collections more frequently than 14 days

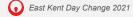
27,923

Number of households waiting 1-3 days more than usual (same as Christmas)

2,312

Number of households requiring additional collections

7882



Moving from the current to the proposed service (refuse) KERBSIDE PROPERTIES: FOLKESTONE

Days Wait:	-11	-10	-9	-8	-7	-6	-5	-4	-3	-2	-1	0
	0	0	452	149	2954	1883	0	0	34	0	491	18491
Days Wait:	1	2	3	4	5	6	7	8	9	10	11	>=4
	5582	32	0	30	0	198	4896	560	0	0	0	5684

Key		Total
	Number of households receiving collections more frequently than 14 days	24,454
	Number of households waiting 1-3 days more than usual (same as Christmas)	5,614
	Number of households requiring additional collections	5,684

COMMUNAL / RURAL / NARROW PROPERTIES (refuse) DOVER

COMMUNAL

- **39%** of properties with **day change** (1839)
- 60% properties with week change (2826)

Days Wait:	1	2	3	4	5	6	7	8	9	10	11	>=4
	352	97	0	0	687	134	452	80	0	0	37	1390

NARROW, ULTRA NARROW, RURAL

- **69%** of properties with **day change** (6125)
- **54**% properties with **week change** (4831)

Days Wait:	1	2	3	4	5	6	7	8	9	10	11	>=4
	234	906	213	346	867	620	1530	199	104	23	14	3703

COMMUNAL / RURAL / NARROW PROPERTIES (refuse) FOLKESTONE

COMMUNAL

- **59%** of properties with **day change** (3792)
- 43% properties with week change (2787)

Days Wait:	1	2	3	4	5	6	7	8	9	10	11	>=4
	826	19	0	0	30	320	832	808	9	0		1999

NARROW, ULTRA NARROW, RURAL

- **49%** of properties with **day change** (3982)
- **59%** properties with **week change** (4796)

Days Wait:	1	2	3	4	5	6	7	8	9	10	11	>=4
	396	333	0	0	1	138	804	82	23	0		1048

TRANSITION PLAN ADDITIONAL COLLECTIONS

To support a smooth transition to the new service, we will provide an additional <u>refuse</u> collection for households with a longer than 3 additional day wait between schedules <u>on Saturdays (10th & 17th April - DDC and 5th & 12th June - FHDC):</u>

- 7 crews per Saturday in Dover (plus 2 crews for recycling on the first Saturday)
- 5 crews per Saturday in Folkestone (plus 3 crews for recycling on the first Saturday)

This is based on access to transfer stations until 5pm.

For recycling, additional collections will be provided for properties waiting longer than 3 weeks and there will be additional resources in the initial weeks. There is no need for additional collections for food waste, as the service is weekly (the maximum wait time will be four days).

DOVER

Old <u>refuse</u> collection day on	Additional collection on
Mon & Tue	Sat 10th April
Old <u>refuse</u> collection day on	Additional collection on
Wed, Thur, Fri	Sat 17th April
Properties with more than 3 week wait for <u>recycling</u>	Additional collection on Sat 10th April

FOLKESTONE

Old <u>refuse</u> collection day on	Additional collection on
Mon, Tue, Wed	Sat 5th June
Old <u>refuse</u> collection day on	Additional collection on
Thur & Fri	Sat 12th June
Properties with more than 3 week wait for recycling	Additional collection on Sat 5th June

TRANSITION PLAN ADDITIONAL COLLECTIONS: DOVER

						Proposed	Schedul	led Colle	ection Day				
		12/04	13/04	14/04	15/04	16/04	17/04	18/04	19/04	20/04	21/04	22/04	23/04
		Mon2	Tue2	Wed2	Thur2	Fri2			Mon1	Tue1	Wed1	Thur1	Fri1
29/03	Mon2	1202	0	0	12	3291			724	55	0	0	821
30/03	Tue2	3	3242	0	0	9			188	1394	9	9	48
31/03	Wed2	0	695	0	0	156			405	134	2329	86	193
01/04	Thur2	148	5	1250	1652	177			0	548	7	439	1055
02/04	Fri2	0	0	2442	876	0			0	14	607	561	0
03/04													
04/04													
05/04	Mon1	2391	200	24	426	225			3544	85	25	44	194
06/04	Tue1	33	423	0	0	31			247	3469	5	0	148
07/04	Wed1	351	64	1071	96	37			259	2	2208	303	1057
08/04	Thur1	915	0	125	412	834			13	0	7	25	2096
09/04	Fri1	78	0	251	1213	701			0	3	81	3747	6
	30/03 31/03 01/04 02/04 03/04 04/04 05/04 06/04 07/04 08/04	30/03 Tue2 31/03 Wed2 01/04 Thur2 02/04 Fri2 03/04 04/04 05/04 Mon1 06/04 Tue1 07/04 Wed1 08/04 Thur1	Mon2 29/03 Mon2 1202 30/03 Tue2 3 31/03 Wed2 0 01/04 Thur2 148 02/04 Fri2 0 03/04 04/04 05/04 Mon1 2391 06/04 Tue1 33 07/04 Wed1 351 08/04 Thur1 915	Mon2 Tue2 29/03 Mon2 1202 0 30/03 Tue2 3 3242 31/03 Wed2 0 695 01/04 Thur2 148 5 02/04 Fri2 0 0 03/04 04/04 05/04 Mon1 2391 200 06/04 Tue1 33 423 07/04 Wed1 351 64 08/04 Thur1 915 0	Mon2 Tue2 Wed2 29/03 Mon2 1202 0 0 30/03 Tue2 3 3242 0 31/03 Wed2 0 695 0 01/04 Thur2 148 5 1250 02/04 Fri2 0 0 2442 03/04 04/04 0 0 24 05/04 Mon1 2391 200 24 06/04 Tue1 33 423 0 07/04 Wed1 351 64 1071 08/04 Thur1 915 0 125	12/04 13/04 14/04 15/04 Mon2 Tue2 Wed2 Thur2 29/03 Mon2 1202 0 0 12 30/03 Tue2 3 3242 0 0 31/03 Wed2 0 695 0 0 01/04 Thur2 148 5 1250 1652 02/04 Fri2 0 0 2442 876 03/04 0 0 2442 876 05/04 Mon1 2391 200 24 426 06/04 Tue1 33 423 0 0 07/04 Wed1 351 64 1071 96 08/04 Thur1 915 0 125 412	12/04 13/04 14/04 15/04 16/04 Mon2 Tue2 Wed2 Thur2 Fri2 29/03 Mon2 1202 0 0 12 3291 30/03 Tue2 3 3242 0 0 9 31/03 Wed2 0 695 0 0 156 01/04 Thur2 148 5 1250 1652 177 02/04 Fri2 0 0 2442 876 0 03/04 0 0 2442 876 0 05/04 Mon1 2391 200 24 426 225 06/04 Tue1 33 423 0 0 31 07/04 Wed1 351 64 1071 96 37 08/04 Thur1 915 0 125 412 834	12/04 13/04 14/04 15/04 16/04 17/04 Mon2 Tue2 Wed2 Thur2 Fri2 29/03 Mon2 1202 0 0 12 3291 30/03 Tue2 3 3242 0 0 9 31/03 Wed2 0 695 0 0 156 01/04 Thur2 148 5 1250 1652 177 02/04 Fri2 0 0 2442 876 0 03/04 0 0 2442 876 0 05/04 Mon1 2391 200 24 426 225 06/04 Tue1 33 423 0 0 31 07/04 Wed1 351 64 1071 96 37 08/04 Thur1 915 0 125 412 834	12/04 13/04 14/04 15/04 16/04 17/04 18/04 Mon2 Tue2 Wed2 Thur2 Fri2 Fri2 29/03 Mon2 1202 0 0 12 3291 30/03 Tue2 3 3242 0 0 9 31/03 Wed2 0 695 0 0 156 01/04 Thur2 148 5 1250 1652 177 02/04 Fri2 0 0 2442 876 0 03/04 0 0 2442 876 0 05/04 Mon1 2391 200 24 426 225 06/04 Tue1 33 423 0 0 31 07/04 Wed1 351 64 1071 96 37 08/04 Thur1 915 0 125 412 834	12/04 13/04 14/04 15/04 16/04 17/04 18/04 19/04 Mon2 Tue2 Wed2 Thur2 Fri2 Mon1	Mon2 Tue2 Wed2 Thur2 Fri2 Mon1 Tue1 29/03 Mon2 1202 0 0 12 3291 724 55 30/03 Tue2 3 3242 0 0 9 188 1394 31/03 Wed2 0 695 0 0 156 405 134 01/04 Thur2 148 5 1250 1652 177 0 548 02/04 Fri2 0 0 2442 876 0 0 14 03/04 0 0 2442 876 0 0 14 05/04 Mon1 2391 200 24 426 225 3544 85 06/04 Tue1 33 423 0 0 31 247 3469 07/04 Wed1 351 64 1071 96 37 259 2 08/04	12/04 13/04 14/04 15/04 16/04 17/04 18/04 19/04 20/04 21/04 Mon2 Tue2 Wed2 Thur2 Fri2 Mon1 Tue1 Wed1 29/03 Mon2 1202 0 0 12 3291 724 55 0 30/03 Tue2 3 3242 0 0 9 188 1394 9 31/03 Wed2 0 695 0 0 156 405 134 2329 01/04 Thur2 148 5 1250 1652 177 0 548 7 02/04 Fri2 0 0 2442 876 0 0 14 607 03/04 04/04	12/04 13/04 14/04 15/04 16/04 17/04 18/04 19/04 20/04 21/04 22/04



Additional collection on Saturday 10th April	6539 Refuse	1873 Recycling
Additional collection on Saturday 17th April	6364 Refuse	

TRANSITION PLAN ADDITIONAL COLLECTIONS: FOLKESTONE

			Proposed Scheduled Collection Day											
			07/06	08/06	09/06	10/06	11/06	12/06	13/06	14/06	15/06	16/06	17/06	18/06
			Mon2	Tue2	Wed2	Thur2	Fri2			Mon1	Tue1	Wed1	Thur1	Fri1
Current Collection Day	24/05	Mon2	2492	2	0	0	0			1752	44	0	0	0
	25/05	Tue2	406	2132	1599	330	0			65	183	328	23	0
	26/05	Wed2	0	23	1812	2269	51			0	347	1290	209	9
	27/05	Thur2	0	129	276	1394	1102			0	30	75	1587	869
	28/05	Fri2	0	0	0	0	2203			0	0	1	82	1701
	29/05													
	30/05													
	31/05	Mon1	734	196	0	0	0			2187	1537	0	0	0
	01/06	Tue1	458	1111	566	62	0			126	2481	22	3	0
	02/06	Wed1	30	848	1839	293	105			2	262	2221	199	0
	03/06	Thur1	0	113	21	845	1345			0	80	394	2516	71
	04/06	Fri1	31	65	582	389	225			0	85	748	17	2185



		<u>'</u>		
Additional collection on Saturday 5th June	4250 Refuse	2567 Recycling		
Additional collection on Saturday 12th June	4345 Refuse			

TRANSITION PLAN SPREAD OF KERBSIDE PROPERTIES RECEIVING ADDITIONAL COLLECTIONS





CONSIDERATIONS AND MITIGATIONS

A few teething issues are a natural part of the transition process. Working with Dover Council, and their Communications team, we expect these issues to be minimised, with residents having a thorough understanding of how the day change affects their service.

POTENTIAL CHALLENGES

MITIGATIONS

Initial increase in missed collections

- Increased managerial presence in the mobilisation period
- Every staff member will be trained on ECHO prior to Go Live
- Daily updates to keep all informed
- Additional missed collection crew for first four weeks (two collection cycles) for each district

Changes of this nature increase calls to the call centre

Briefings to call centre via FAQs, plus training on ECHO

Integration issues with ECHO

Additional resources on hand to fix issues at short notice